

DISHTABLE SORTING SHELVES







TRADITIONAL DESIGN FEATURES:

A solid die formed wall mounted rack shelf with solid end brackets.

CONSTRUCTION:

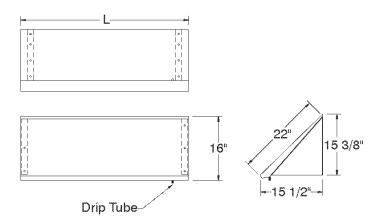
TIG-welded with exposed areas blended to a satin finish.

MATERIAL:

Brackets are 16 gauge type 300 series stainless steel.

Shelf is 16 gauge type 300 series stainless steel.

MODEL #	# of Racks	L	Wt
DT-6R-11	1	22"	20 lbs.
DT-6R-12	2	42"	30 lbs.
DT-6R-13	3	62"	40 lbs.
DT-6R-14	4	82"	50 lbs.





KD TUBULAR DESIGN

FEATURES:

A dual purpose open tubular design wall mounted rack shelf with solid end brackets bolted in field. Unit completely knock down.

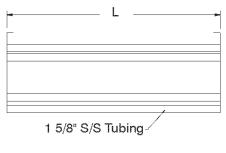
CONSTRUCTION:

No welds. Unit is supplied with assembly hardware.

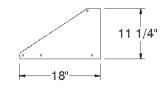
MATERIAL:

Brackets are 16 gauge type 300 series stainless steel. Tubing is 1 5/8" diameter stainless steel 18 gauge tubing. Stainless steel bolts (included).

MODEL #	# of Racks	L	Wt
DT-6R-21	1	22"	15 lbs.
DT-6R-22	2	42"	23 lbs.
DT-6R-23	3	62"	30 lbs.
DT-6R-24	4	82"	38 lbs.









Customer Service Available To Assist You 1-800-645-3166 8:30 am - 7:00 pm E.S.T.

Email Orders To: customer@advancetabco.com. For Smart Fabrication™ Quotes, Email To: smartfab@advancetabco.com or Fax To: 631-586-2933

NEW YORK Fax: (631) 242-6900 **GEORGIA** Fax: (770) 775-5625

TEXAS Fax: (972) 932-4795

NEVADA Fax: (775) 972-1578