



FILE CLAIM WITH DELIVERING FREIGHT CARRIER

TOOLS REQUIRED: Philips Head Screw Driver



Units Prior To 2022




Units Built January - May 1, 2022



STEP 1:

Unplug or turn off the breaker powering the unit. Disconnect the wiring from existing High Limit Switch.



STEP 2:

Connect the wiring to the new High Limit Switch. Using the #10 sheet metal screws, install the mounting to the element pan as shown.



For Further Assistance Contact Customer Service at: 800-645-3166

or customer@advancetabco.com

©ADVANCE TABCO JUNE 2022